












Single sided w/spike base



PRODUCT DESCRIPTION

Introducing the Sunbird Flag, our newest teardrop shape flag that is produced using the same exact materials as our Best Seller Falcon Flag. Perfect for quantity orders, this new flagpole hardware is the economical choice. Plus, its pole connections give height options. Sunbird Flag comes in these four heights: SM (7.5'), MD (9'), LG (12'), XL (15'). Sunbird Flag is intended for display outdoors. Insert the spike base into grass or use the X-base to stand on concrete. We custom print your graphic artwork on polyester mesh by the process of dye sublimation. Our inks heavily saturate the material to create a "bleedthrough" effect for our single-sided prints, and double-sided prints are finished with a silver-gray blocker that lays between. Black flag trim is sewn on the edge of the graphic (pole-side), leaving a pocket for pole insertion. A set of grommets are installed on the bottom of the trim in which the short bungee cord (included) can loop through and snugly attach the graphic to the base.

FLAG HEIGHT	9' H (From base of pole)
GRAPHIC SIZE	33"W x 97"H

GRAPHIC MATERIAL

MESH FABRIC

GRAPHIC FINISHING

Hemmed edges with pole pocket trim

DISPLAY CONSTRUCTION

Carbon composite flag poles

SHIPPING WEIGHTS & DIMENSIONS

Shipping Weight	4 lbs (stand only w/spike base) 5 lbs (stand, spike base and graphic)
	9 lbs (stand only w/x-base) 10 lbs (stand, x-base and graphic)
Shipping Dimensions	48"L x 4"W x 4"H


GRAPHIC TURN AROUND TIME

2 business days after proof approval

AVAILABILITY	CA, PA, and PFC
WIND SPEED RATING	18-23mph



PARTS LIST



STANDARD BASE OPTIONS



AVAILABLE ACCESSORIES



Triangle Spike Base FAL-TRI-SB



Water Bag **WBAG**



Fixed Mount - 90 Degree FAL-FM90D

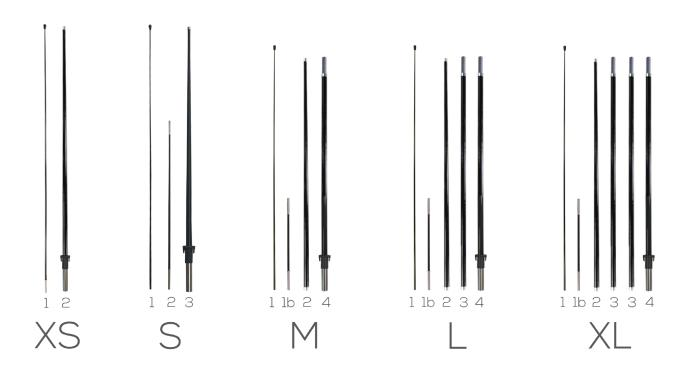


Fixed Mount - 0 Degree FAL-FMOD



Fixed Mount - 30 Degree FAL-FM30D

SET UP INSTRUCTIONS



- A. Flag poles are numbered for easy assembly. Follow guide above for assembly order (Note: Medium flagpole can convert to Large and X-Large size by adding additional pole #3's)
- B. Insert tip of flagpole into the black pocket trim on the flag and push it all the way to the end of the pocket.
- C. Secure flag by lacing the bungee through the grommets on the pocket trim and tethering it to the hook at the base of the pole.
- D. Insert pole into desired base to display flag.





Unfold legs and insert the post with rubber grommets into the opening on bottom of the flagpole to display flag. A water bag can be added for added stability.







POLE DIAMETERS

Section	OD (includes metal ring) unit:mm	OD (doesn't include metal ring) unit:mm
Falcon/Sunbird S-1 top	N/A	3
Falcon/Sunbird S-1 bottom	8	7
Falcon/Sunbird S-2 top		7
Falcon/Sunbird S-2 bottom	8.9	7.9
Falcon/Sunbird S-3 top	13	12
Falcon/Sunbird S-3 bottom	24.5	23
Falcon/Sunbird M-XL-1 top	N/A	4
Falcon/Sunbird M-XL-1 bottom	8.6	7.6
Falcon/Sunbird M-XL-1B top	8.9	7.9
Falcon/Sunbird M-XL-1B bottom		
Falcon/Sunbird M-XL-2 top	13	12
Falcon/Sunbird M-XL-2 bottom	24.5	23
Falcon/Sunbird M-XL-3 top	24.5	23
Falcon/Sunbird M-XL-3 bottom	24.5	23
Falcon/Sunbird M-XL-4 top	24.5	23
Falcon/Sunbird M-XL-4 bottom	26.5	25
Falcon 7ft tip rod-top	N/A	3
Falcon 7ft tip rod-bottom	8.9	7.9
Falcon 7ft bottom rod-top	12.3	11
Falcon 7ft bottom rod-bottom	22.2	19.5

Spike/X base mounting point diameter: 16.0mm, +0/-0.2mm