## **SEGO CONFIGURATION E - 10X10**

PRODUCT CODE:SEGO-E-10x10G
















#### PRODUCT DESCRIPTION

The advanced technology of the new SEGO modular lightbox system combines innovation with intuition. Toolless down to its feet, SEGO is designed to help heighten your display experience. Magnetic electrical connectors light up the UL certified LED lights that come pre-installed in the profiles. Electrical wires stay hidden from view. Edge-to-edge customizable SEG backlit fabric graphics cover the front and back of the aluminum frame. Portable, configurable, desirable, SEGO is a lightbox unlike the others. SEGO is so well thought out, even its durable foam cut carry bag is made distinctly to keep all parts and pieces protected and organized.

DISPLAY DIMENSIONS	118"W x 88.25"H x 43.75"D
GRAPHIC SIZES	118.625"W x 88.625"H (backwall)
	39.625"W x 39.75"H (returns)

#### **GRAPHIC MATERIAL**

Dye Sub Backlit Fabric

#### **GRAPHIC FINISHING**

Silicone beading sewn onto edge of graphic

#### **DISPLAY CONSTRUCTION**

Aluminum extrusion frame with plastic components

#### SHIPPING WEIGHTS & DIMENSIONS

Shipping Weight	60 lbs (frame & graphic) (backwall)
	21.5 lbs (frame only) (returns) 23 lbs (frame & graphic) (returns)
Shipping Dimensions	54.5"W x 15.5"H x 6.75"D (backwall x 4) 45.5"W x 15.5"H x 6.75"D (return x 2)

55 lbs (frame only) (backwall)

CU .8 **EAV** 4680

#### **GRAPHIC TURN AROUND TIME**

2 business days after proof approval (up to 2 cofigurations)

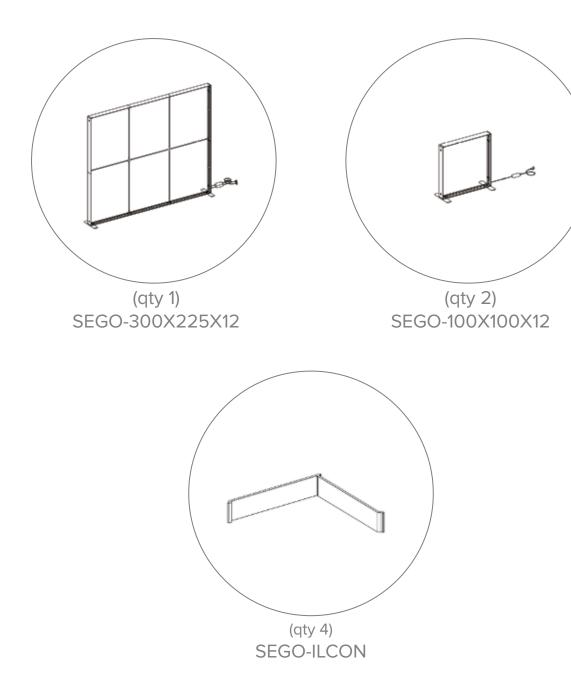
<b>^\\/</b> \/	I ARII	ITV	$C\Delta$

LED LIGHT SPECIFICATION		LUMENS (BACKWALL)		
BRAND	Osram	VOLTAGE (V)	24	
POWER	3W	POWER (W)	270	
CCT (COLOR TEMP)	6800k	LM/W	130	
AVERAGE BEAM ANGEL	20 °	TOTAL LM	35100	
LM/W	130	AVG LM	5850	
AVG LM/M <sup>2</sup>	4800-5800	CU	.8	
VOLTAGE INPUT	24V	EAV	4680	
TRANSFORMER SPECIFICATION		LUMENS (RETURNS)		
POWER RATE 2	95W, 252W	VOLTAGE (V)	24	
TRANSFORMERS		POWER (W)	45	
CERTIFICATES	UL, CE, GEM	LM/W	130	
VOLTAGE INPUT	100-240V	TOTAL LM	5850	
VOLTAGE OUTPUT			5850	
		CU	0	



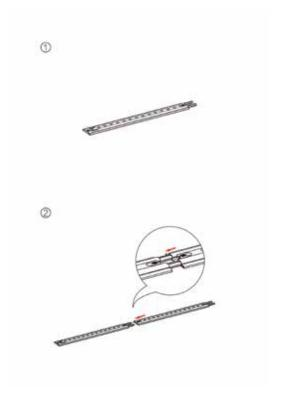


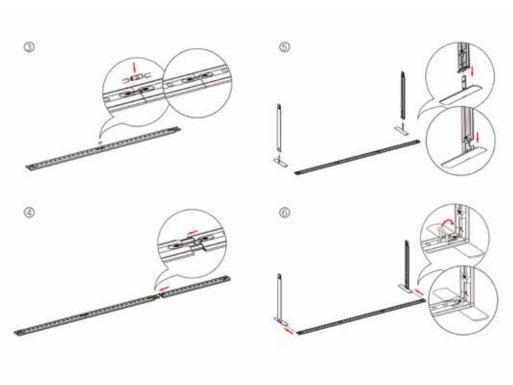
# PARTS LIST

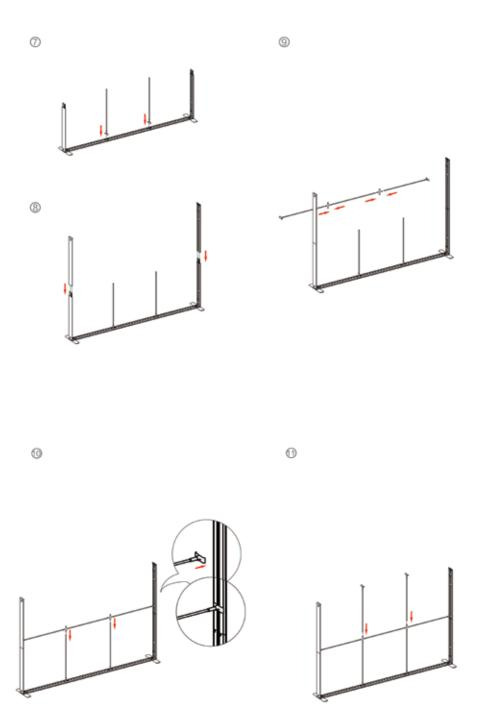


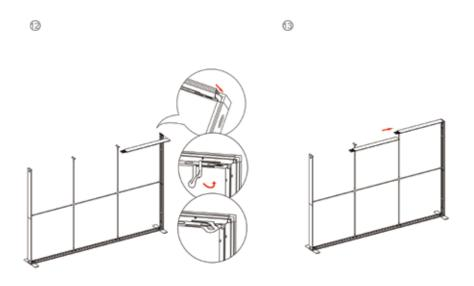
## **SET UP INSTRUCTIONS**

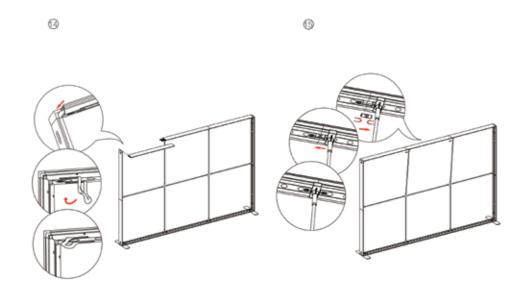
SEGO 300X225 FRAME ASSEMBLY

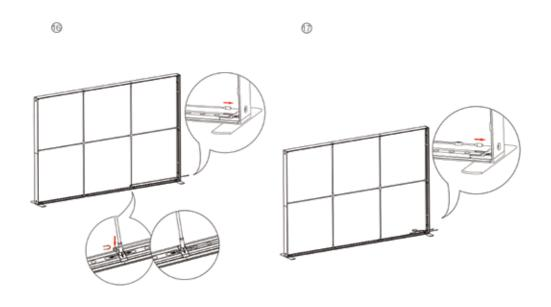


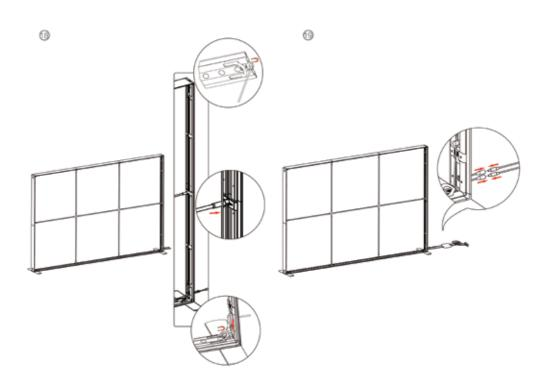




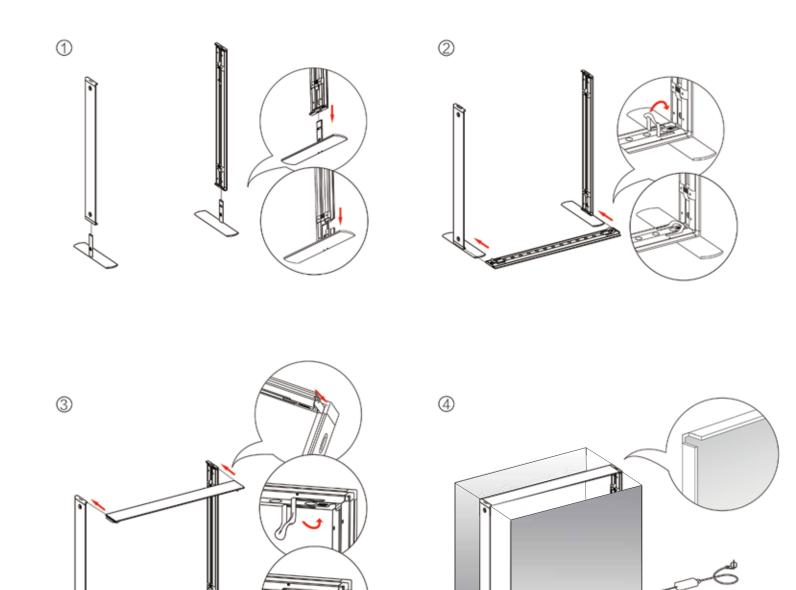








### SEGO 100X225 FRAME ASSEMBLY



### FRAME CONNECTION

