Product Parts 2 - Dowels (A) 1 - Chair Frame (B) 1 - Chair Seat (C) 1 - Chair Back (D) (A) (B)



Chair Assembly

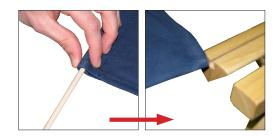
Step 1

Remove frame (B) from shipping box, set upright and partially extend.



Step 2

Slide dowels (A) into pockets on chair seat (C). Slide chair seat (C) into chair frame (B).




Step 3

Rotate arm rests to upright position, and slide the chair back (D) onto chair frame (B).



Step 4

Fully extend chair frame (B) and push down on both hinges under the seat to lock. Foot rest will stop in a flat, horizontal postition.



Disassembly


Step 1

Lift up on both hinges under the seat to unlock and partially collapse frame.



Step 2

Slide the chair back (D) off the chair frame (B) and then slide chair seat (C) off chair frame (B). Leave the dowels (A) in the chair seat (C) pockets for quick set-up next time.



Step 3

Fully collapse frame and place in shipping box for storage.



Storage

Store in a cool, dry place, away from direct sunlight.

Care

Wipe clean with a damp cloth.